

SOB-2, 3 Series Pop Up Lid Floor Boxes

Rectangular watertight floor box for raised floors or concrete floors. With the option for safety lock or manual lock mechanism and module capacity options from 3 to 6. SOB-2, 3 series floor box bring a lot of convenience to large open area and keeps the electrical mechanisms completely free from water and humidity.





Two types of finishes



Maximum resistance



When connected, it can withstand the weight of pedestrians while protecting the cable from pressure and stress

Safety cover





SOB-2/3 series watertight floor boxes



Stainless steel, pull-tab pop up type


Model	Color	Module capacity	Cutout mm
SOB-2SFA	Silver	3	120×135
SOB-3SFA	Silver	6	120×135

S Stainless Steel

Pull-tab pop up type, stainless steel top finish. Available optional adaptor for fixing the Type F, U, A, B, G and E series modules.

Application: Access floor






Brass alloy, pull-tab pop up type

Model	Module capacity	Cutout
SOB-2BFA	3	120×135
SOB-3BFA	6	120×135

B Brass

Pull-tab pop up type, brass alloy top finish. Available optional adaptor for fixing the Type F, U, A, B, G and E series modules.

Application: Access floor





Stainless steel, safety lock pop up type


Model	Color	Module capacity	Cutout mm
SOB-2SHA	Silver	3	120×135
SOB-3SHA	Silver	6	120×135

S Stainless Steel H Hex key open

Safety lock pop up type, stainless steel top finish, Available optional adaptor for fixing the Type F, U, A, B, G and E series modules.

Application: Access floor





Brass alloy, safety lock pop up type

Model	Color	Module capacity	Cutout mm
SOB-2BHA	Gold	3	120×135
SOB-3BHA	Gold	6	120×135

B Brass H Hex key open

Safety lock pop up type, brushed brass alloy top finish, Available optional adaptor for fixing the Type F, U, A, B, G and E series modules.

Application: Access floor



Access floor fixing bracket



Model

SOB-BK

Z Zinc alloy

Fixing part for access floor



SOB-2/3 series watertight floor boxes



Stainless steel, pull-tab pop up type

	1
SOB-2SFC Silver 3 120×	135
SOB-3SFC Silver 6 120×	135



Pull-tab pop up type, Stainless Steel top finish, Available optional adaptor for fixing the Type F, U, A, B, G and E series modules.

Application: Concrete floor






Brass alloy, pull-tab pop up type

Model	Madula capacity	Cutout
Model	Module capacity	mm
SOB-2BFC	3	120×135
SOB-3BFC	6	120×135

Brass

Pull-tab pop up type, brushed brass alloy top finish, Available optional adaptor for fixing the Type F, U, A, B, G and E series modules.

Application: Concrete floor






Stainless steel, safety lock pop up type

Model	Color	Module capacity	Cutout mm
SOB-2SHC	Silver	3	120×135
SOB-3SHC	Silver	6	120×135

Stainless Steel Hex key open

Safety lock pop up type, Stainless Steel top finish, Available optional adaptor for fixing the Type F, U, A, B, G and E series modules.

Application: Concrete floor






Brass alloy, safety lock pop up type

Model	Color	Module capacity	Cutout mm
SOB-2BHC	Gold	3	120×135
SOB-3BHC	Gold	6	120×135

Brass H Hex key open

Safety lock pop up type, brushed brass alloy top finish, Available optional adaptor for fixing the Type F, U, A, B, G and E series modules.

Application: Concrete floor





Model





Extension ring (increase extra height)



WATERTIGHT FLOOR BOXES

Floor boxes/Desktop sockets/Wiring devices



Height-adjustable box with gangable feature



Box for concrete floor

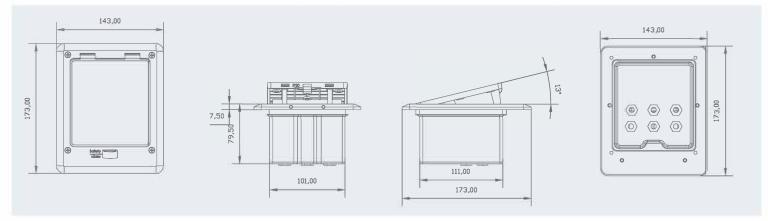


Gangable concrete floor box

Outline dimension

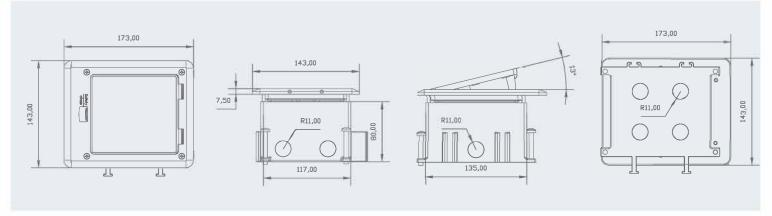
SOB-2SFA, 2SHA, 2BFA, 2BHA

SOB-3SFA, 3SHA, 3BFA, 3BHA



SOB-2SFC, 2SHC, 2BFC, 2BHC

SOB-3SFC, 3SHC, 3BFC, 3BHC



SOB-R1

